

### SPECIFICATION YTTERBIUM FIBER LASER Model YLR-2000-U-K

 Spec:
 G22-29735

 Revision:
 01

 Issue date:
 08/16/2020

 Page:
 1 of 3

## 1. Optical characteristics

N	Characteristics	<b>Test conditions</b>	Symbol	Min.	Typ.	Max.	Unit
1	Operation Mode			CW / Modulated			
2	Polarization			Random			
3	Nominal Output Power		P <sub>nom</sub>	2000			W
4	Emission Wavelength	Output power: 2000 W	λ		1070		nm
5	Emission Linewidth	Output power: 2000 W	Δλ		1.5	4	nm
6	Short-term Power Instability	Output power: 2000 W Frequency range: 10 kHz – 20 MHz			1.0	2.0	rms %
7	Long-term Power Instability	Output power: 2000 W Time interval: 4 hrs (T=Constant)			±1	<b>±</b> 3	%
8	Switching ON/OFF Time	Output power: 2000 W			30	50	μS
9	Power Modulation Rate	Output power: 2000 W				50	kHz
10	Red Guide Laser Power			0.1	-	1.0	mW

## 2. Optical output

N	Characteristics	Test conditions	Symbol	Min.	Typ.	Max.	Unit
1		Option 1 – 50 µm core fiber		1.7	2.1	2.7	mm
	Beam Quality	Option 2 – 100 µm core fiber	BPP	3.4	4.2	5.4	Х
	-	Option 3 – 200 µm core fiber		6.8	8.4	10.8	mrad
2	Delivery Fiber Length		L		5.0	TBD	m
3	Delivery Cable Bending			80			mm
	Radius			80			mm
4	Output Fiber Termination			QBH-compatible connector			

# 3. General characteristics

N	Characteristics	Min.	Typ.	Max.	Unit
1	Operating Ambient Temperature Range	10		40	°C
2	Humidity	10		90	%
3	Storage Temperature	- 20		+ 60	°C
4	Dimensions,	2U 19'	rack mo		
4	WxDxH:	448 x 760 x 88			mm
5	Weight			40	kg

CONFIDENTIAL:

This document and any data disclosed therein is the property of IPG Photonics Corporation and its affiliates, and constitute and contain proprietary information. Neither receipt nor possession of this document confers or transfers any right to duplicate, use, or disclose any information contained herein except as expressly authorized in writing by IPG Photonics Corporation. No representations and warranties are made hereby, except in a binding purchase order.



### SPECIFICATION YTTERBIUM FIBER LASER Model YLR-2000-U-K

 Spec:
 G22-29735

 Revision:
 01

 Issue date:
 08/16/2020

 Page:
 2 of 3

## 4. Cooling


N	Characteristics	<b>Test conditions</b>	Symbol	Min.	Тур.	Max.	Unit
1	Method			Tap			
2	Water Temperature *always above dew point			21*	22	25	°C
3	Water Pressure			2.5		5.5	bar
4	Water Flow			12			l/min
5	Chiller Cooling Capacity			3.5			kW

## 5. Electrical characteristics

N	Characteristics	Min.	Тур.	Max.	Unit
1	Operating Voltage, single-phase	200-240 VAC, 50/60 Hz			
2	Maximum Power Consumption		5300	5600	W
				6100	VA
3	Control	Analog / RS-232 / Ethernet *			

<sup>\*</sup> For details please refer to YLR-Series User Guide.

# 6. External layout



#### Laser cabinet

CONFIDENTIAL:

This document and any data disclosed therein is the property of IPG Photonics Corporation and its affiliates, and constitute and contain proprietary information. Neither receipt nor possession of this document confers or transfers any right to duplicate, use, or disclose any information contained herein except as expressly authorized in writing by IPG Photonics Corporation. No representations and warranties are made hereby, except in a binding purchase order.



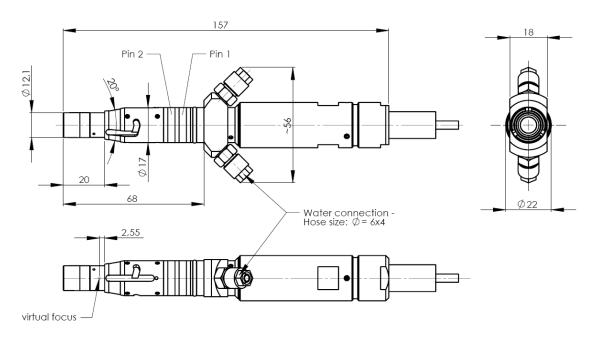
#### SPECIFICATION YTTERBIUM FIBER LASER Model YLR-2000-U-K

 Spec:
 G22-29735

 Revision:
 01

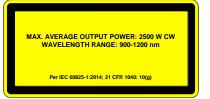
 Issue date:
 08/16/2020

 Page:
 3 of 3



QBH-compatible connector, water cooled





MAX. AVERAGE OUTPUT POWER: 1 mW
WAVELENGTH RANGE: 600-700 nm
VISIBLE LASER RADIATION
DO NOT STARE INTO THE BEAM OR VIEW
DIRECTLY WITH OPTICAL INSTRUMENTS
CLASS 2M LASER PRODUCT
Per IEC 60825-1:2014; 21 CFR 1040: 10(g)

**CONFIDENTIAL:** 

This document and any data disclosed therein is the property of IPG Photonics Corporation and its affiliates, and constitute and contain proprietary information. Neither receipt nor possession of this document confers or transfers any right to duplicate, use, or disclose any information contained herein except as expressly authorized in writing by IPG Photonics Corporation. No representations and warranties are made hereby, except in a binding purchase order.